

AZELLA RESOURCES: THE WHAT, WHERE, AND WHEN

Friday Focus Webinar November 8, 2024

OBJECTIVES

During this session, participants will receive information on publicly available AZELLA resources including TestNav's Student Readiness Tool, Sample Tests, and Scoring Rubrics. These resources should be utilized by educators when planning for the provision of multiple opportunities for students to practice demonstrating their English proficiency with confidence when answering questions in the format presented in the AZELLA.

TODAY'S AGENDA...

AZELLA Resources –What they are, where to find them, when to use them

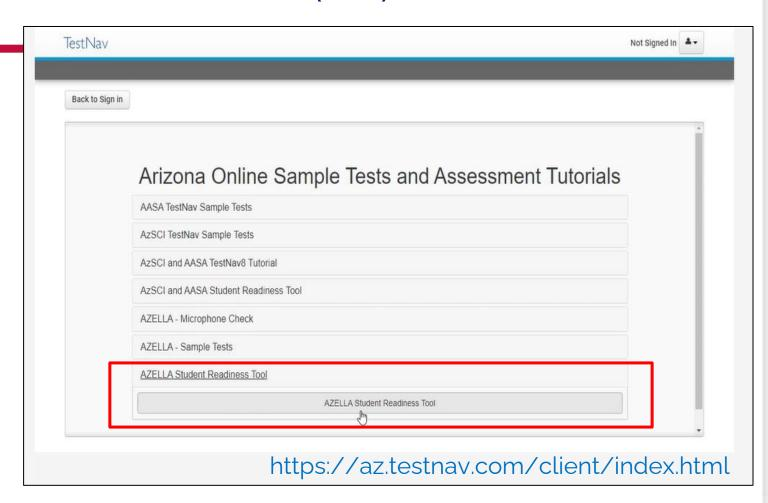
- □ Student Readiness Tool
- □ Sample Tests
- □ Scoring Rubrics

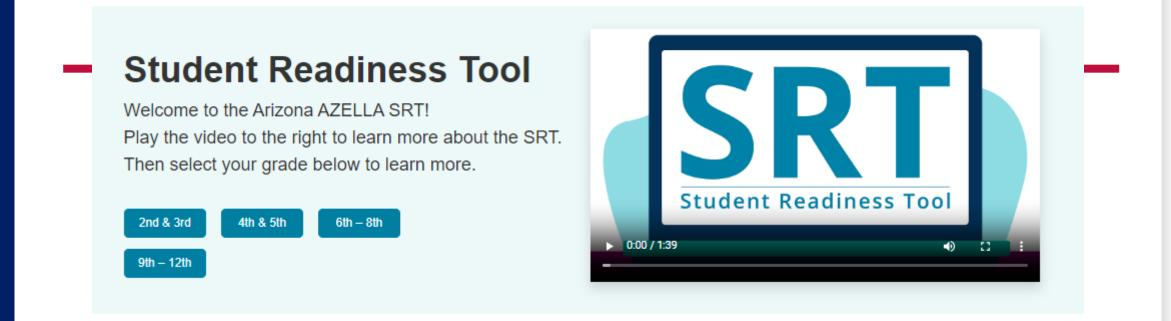
AZELLA Student Readiness Tool

THE AZELLA STUDENT READINESS TOOL (SRT)

The SRT can be accessed through the **web version of TestNav, only**.

- 1. Click on the link
- 2. Locate the AZELLA Student Readiness tool from the Arizona Online Sample Tests and Assessments Tutorials
- 3. Click on the gray bar.





- Now available in the web browser version of TestNav
- Includes student-friendly videos and an opportunity to practice using all the tools and features available in TestNav


Getting Around

Getting Around

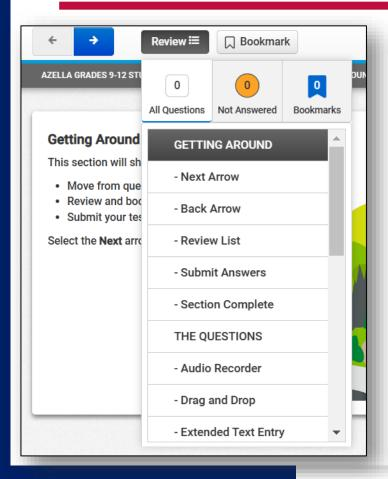
This section will show you how to:

- Move from question to question
- Review and bookmark questions
- · Submit your test answers

Select the **Next** arrow to get started!



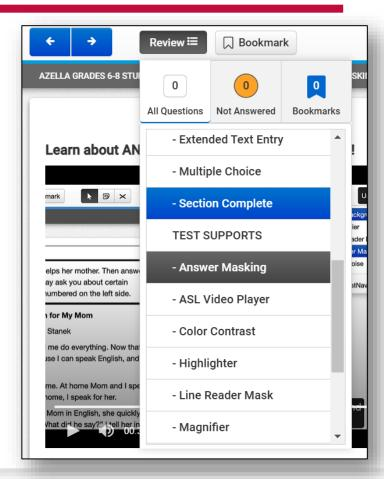
Tools and Accessibility Features

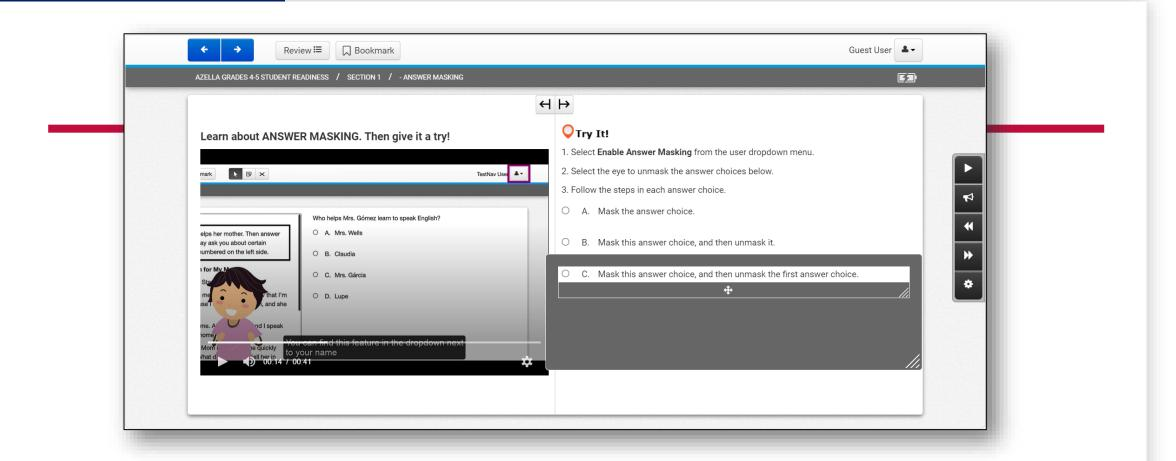


Students can learn about and try the features and accessibility tools.

These include:

- Zoom
- Magnification
- Answer Masking
- Line Reader
- Highlighting with different colors
- Changing the background and Foreground Color
- Text-to-speech (Grades 4-12 Extended Writing)
- ASL Video Player (for ASL forms)





- Each mini lesson begins with an animated video explanation of the feature or accessibility being presented.
- At the conclusion of the video, students are encouraged to practice using the interactive "Try It" feature.
- Each grade band includes different age-appropriate characters and narrators.

AZELLA Sample Tests

AZELLA SAMPLE TESTS: WHAT THEY ARE AND WHAT THEY ARE NOT

SAMPLE TESTS PROVIDE AN OPPORTUNITY TO:

- ✓ Practice following directions, finding page numbers, locating item numbers, and learning how to correctly bubble responses
- ✓ Simulate the actual test environment
- ✓ Assist students to feel comfortable when taking the actual AZELLA
- ✓ Become familiar with the test design and item types (especially any new item types)
- ✓ Allow students to demonstrate their true English language proficiency when they take the test by removing construct-irrelevant constraints (e.g., online navigation)
- √Simplify, paraphrase, or explain directions and samples
- ✓ Familiarize student with the expectations for openended questions (i.e., Writing and Speaking)

SAMPLE TESTS DO **NOT**:

- ✓ Contain a complete representation of all the item types on the actual AZELLA
- ✓ Encompass the full scope of the performance indicators included in the 2019 English Language Proficiency Standards
- √ Provide a score interpretation
- ✓Include actual test items

AZELLA SAMPLE TEST INFORMATION

- Information regarding the AZELLA Sample Test can be found in the AZELLA webpage under AZELLA Sample Test Information.
- Wherever it is indicated that a test unit or the entire test is available in TestNav, there is a live link to the web browser version of TestNav
- No username or password is required
- AZELLA Sample Test are available to teachers, students, and families.

AZELLA Sample Test Information

The AZELLA Sample Tests are aligned to the 2019 English Language Proficiency Standards (ELPS).

Kindergarten - Spring Reassessment ONLY

- AZELLA Kindergarten Student Sample Test Book
- AZELLA Kindergarten Sample Test Audio File
 - AZELLA Sample Test Audio Grade K Unit 1
- AZELLA Kindergarten Sample Test Teacher's Edition
- AZELLA Grade Kindergarten Unit 5 Sample Test that is available in TestNav

The KPT does not have a Sample Test.

Grade 1

- AZELLA Grade 1 Student Sample Test Book
- AZELLA Grade 1 Sample Test Audio Files
 - AZELLA Sample Test Audio Grade 1 Unit 1
 - AZELLA Sample Test Audio Grade 1 Unit 4
- AZELLA Grade 1 Sample Test Teacher's Edition
- AZELLA Grade 1 Unit 5 Sample Test that is available in TestNav


Grades 2-3

- AZELLA Grades 2-3 Writing Extended Response Student Sample Test Book Unit 4
- AZELLA Grades 2-3 Sample Test Audio Files
 - AZELLA Sample Test Audio Grades 2-3 Unit 4
- AZELLA Grades 2-3 Sample Test Teacher's Edition
- AZELLA Grades 2-3 Units 1, 2, 3, and 5 Sample Tests are available in TestNav


Grades 4-12

- AZELLA Grades 4-12 Sample Test Teacher's Edition
- AZELLA Sample Tests are available in TestNav

KINDERGARTEN AND GRADE 1 SAMPLE TEST DIGITAL KITS







The Kindergarten and Grade 1 digital kits include:

- ✓ Student Test Book
- ✓ Downloadable audio files for Unit 1 and for Unit 4 (Grade 1 only)
- ✓ Teacher's Edition

Note that Unit 5 is administered using TestNav and the student's Test Book

KINDERGARTEN AND GRADE 1 STUDENT PRACTICE SHEET

Student Practice Sheet

Teacher Instructions

SAY This is page 1. Point to the page number.

Now, point to question number 1.

Listen carefully to the directions.

Fill in the circle under the number eight.

Only fill in the circle under the number eight.

Pause until students have had a chance to mark their answers.

Ensure that students choose only one response, that they are correctly filling in the circle under their answer choice, and that they are not making extra marks on the page.

SAY Now, point to question number 2.

Listen carefully to the directions.

Fill in the circle under the picture of the triangle.

Only fill in the circle under the picture of the triangle.

Pause until students have had a chance to mark their answers.

Ensure that students choose only one response, that they are correctly filling in the circle under their answer choice, and that they are not making extra marks on the page.

SAY Now, point to question number 3.

Listen carefully to the directions.

Fill in the circle under the letter "O."

Only fill in the circle under the letter "O."

Pause until students have had a chance to mark their answers.

Ensure that students choose only one response, that they are correctly filling in the circle under their answer choice, and that they are not making extra marks on the page.

Student Practice Sheet

Student Practice Sheet

1 2 5 8 · · · ·






1

47


Student Practice Sheet

- ✓ Included in the Teacher's Edition
- ✓ A precursor to the Sample Test
- ✓ Excellent student practice for multiplechoice questions

GRADES 2 – 3 SAMPLE TEST








The Grade 2-3 digital kit includes:

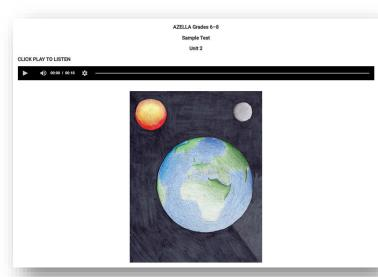
- ✓ Extended Writing Student Test Book
- ✓ Downloadable audio file for Unit 4 (Extended Writing)
- √ Teacher's Edition

Note that Units 1, 2, 3, and 5 of the Sample are available in TestNav.

GRADES 4 – 12 SAMPLE TEST







The Grade 4 – 12 digital kit includes:

√ Teacher's Edition

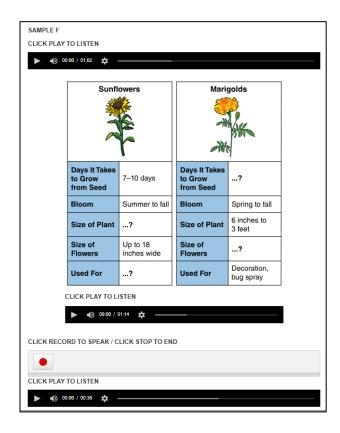
Note that all five units of the Grades 4-5, 6-8, and 9-12 are available in TestNav.

NEW "ASK QUESTIONS" SPEAKING SAMPLE GRADES 2 – 3

Script and screenshot

For some of the items on the test, you will have to ask questions about information that is missing from tables or charts.

Look at this sample. Look at the tables. They have information about sunflowers and marigolds, two types of flowers. Some of the information is missing. You can see four question marks where information is missing, but you only need to ask three questions. What are three questions you can ask that will help you find the information that is missing from the tables? Be sure to ask three complete questions. Do not say what you learn from the tables.



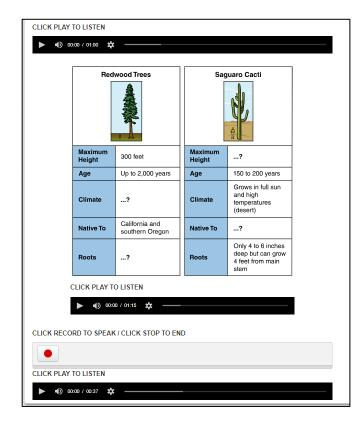
For this item, you could have asked three complete questions, like these: "How tall do sunflowers grow?" "What are sunflowers used for?" and "How many days does it take for marigolds to grow from seed?" Remember to ask questions about the missing information in the tables, and do not say what you learn from the tables.

NEW ASK QUESTIONS SPEAKING SAMPLES GRADES 4 – 12 SAMPLE TEST

Script and screenshot

For some of the items on the test, you will have to ask questions about information that is missing from tables or charts.

Look at this sample. Look at the tables. They have information about redwood trees and saguaro cacti. Some of the information is missing. You can see four question marks where information is missing, but you only need to ask three questions. What are **three** questions you can ask to get the missing information? Be sure to ask **three complete questions**. Do **not** say what you learn from the tables.



For this item, you could have asked three complete questions, such as "What type of climate do redwood trees grow in?" "How tall can saguaro cacti grow?" and "Where are saguaro cacti native to?" Remember to ask questions about the missing information in the tables, and do not make a statement about the information that is in the tables.

AZELLA Scoring Rubrics

SPEAKING AND WRITING RUBRICS

The AZELLA Speaking and Writing Rubrics are the scoring instruments that contain the criteria used to consistently measure student attainment. The AZELLA Rubrics define the expectations for EL students at the different proficiency levels and help to ensure consistency when evaluating the skills and knowledge as per the Arizona 2019 English Language Proficiency Standards.

ANNOTATED SPEAKING RUBRICS

Kindergarten "Describe Picture"

"Describe Function" (K) 2-Point Item

Content & Language/Expression

Score	Descriptors
2	 Response shows comprehension of the prompt and a clear and appropriate description of the object's function
	 Appropriate vocabulary with a verb and object is used in a sentence or a fragment
1	 Somewhat incomplete response that does not reflect a complete picture of the object's function because of lack of appropriate information or sentence structure
0	No appropriate information Mostly unintelligible response, or Very little or no meaning was clearly made, or Response is mostly or entirely in language other than English

Explanation:

For this rubric, a single score that considers both Content and Language/Expression is assigned.

Sample Question/Prompt

Look at the picture. This is a picture of a zipper. What is a zipper used for?



Examples for each score point:

Score Point (

The student says: "Allá."

Content & Language/Expression SP 0. Response is mostly or entirely in language other than English.

Score Point 1

The student says: "For the jacket."

Content & Language/Expression SP 1. This student formulated a clear response to the given stimuli using two words but is missing a verb. Therefore, it does not reflect a complete picture of the object's function. However, the student provides clear pronunciation.

Score Point 2

The student says: "Can close the jacket."

Content & Language/Expression SP 2. This student formulated an intelligible response to the given stimuli using a detailed verb phrase (verb with a specific object). This is a clear and appropriate description of the object's function.

The annotated AZELLA Rubrics include:

- An example of the item type
- Scripted directions and prompt
- Examples of student responses for each score point
- An explanation of the score assigned for each example

WRITING RUBRICS

Kindergarten
"Holistic Rubric"
(Conventions)

ADE JAZELLA WRITING RUBRIC

AZELLA Holistic (Conventions) Rubric | Kindergarten - Grade1: 0-2 points

Rubric interpretation: This holistic rubric is measuring student skill in English writing, including various prompts directed at capitalization and formation of both upper- and lower-case letters, and proper spacing of letters within words. In holistic scoring, the best fit score is awarded.

Spacing is judged by whether the student attempts to be consistent with letters within words. If the spacing between letters is reasonably consistent from one letter to the next, it is correct.


Points	Descriptors
2	Student response demonstrates the ability to correctly write English letters and words
	with proper spacing.
	 Spelling errors or phonetic spellings that do not impede comprehension are
	acceptable.
1	Student response demonstrates an attempt to write letters, words, or sentences with
1	proper spacing in English.
	 Letters are recognizable but may be backwards or placed incorrectly (e.g., 9 for R,
	o for c, z for s).
	 Spacing between letters and/or words is inconsistent.
	 Words may contain transposition of letters (e.g., wrod for word, Marai for Maria).
	 Words may contain a capitalization error (e.g., maria for Maria, america for
	America; fight for fight, some for some).
	 Lower- and upper-case letters are interchangeable at the beginning of single word
	prompts.
0	This score point is applied in any of the following conditions:
	Blank page
	OR
	Language other than English
	OR
	Off-topic response
	OR
	Illegible or unintelligible response
	OR
	 Evidence of teacher interference or student cheating (must have ADE and vendor verification).


WRITING RUBRICS

Kindergarten "Holistic Rubric" (Conventions)

The annotated AZELLA Rubrics include:


- An example of the item type
- Scripted directions and prompt
- Examples of student responses for each score point
- An explanation of the score assigned for each example







Questions?



THANK YOU!

For questions, please contact us at: AZELLA@azed.gov





